

# RCE Capital Bhd (RCE MK)

# Record quarterly earnings?

## Maintain BUY call and MYR2.09 TP

2QFY3/21 earnings and dividends came in within our expectations. In fact, our records indicate that the 2QFY21 earnings are a record high. That said, we caution that 2QFY21 earnings could have 'played catch up' with the 1QFY21 one. Thus, we think it wise to maintain our earnings estimates and MYR2.09 TP based on target end-CY20E P/BV of 1.0x for now. To be sure, we continue to like RCE for its relatively resilient business model and high dividend yields of ~6% p.a.

# Earnings and dividends within our expectations

2QFY21 net profit of MYR33m (+22% YoY, +45% QoQ) brought 6MFY21 net profit to MYR55.8m (+9% YoY), which was within our expectations at 48% of our FY estimate. The first interim DPS of 6sen (+20% YoY) was also inline with our expectations at 50% of our FY estimate. We gather the strong net profit growth QoQ was due to lifting of the Movement Control Order (18 Mar to 3 May 2020), which allowed many customers to refinance and be charged early settlement income.

# Maintaining our earnings estimates and TP

According to our records, the 2QFY21 net profit of MYR33m is a record high. That said, we gather the 2QFY21 net profit 'played catch up' to the 1QFY21 net profit as explained above. We gather early settlement income and other income (e.g. fee income) will normalise at lower levels going forward. Thus, we think it prudent to maintain our earnings estimates and MYR2.09 TP, which is based on target end-CY20E P/BV of 1.0x for now.

# Operating parameters healthy still

Yet, the paragraph above does not detract us from our BUY call. 2QFY21 gross financing and loans receivables grew 1% QoQ after 1QFY21 gross financing and loans receivables eased 2% QoQ. 2QFY21 credit cost as a percentage of gross financing and loans receivables remained relatively well controlled vis-à-vis our expectations at 1.3% (MKE forecast: 1.5%). Gross NPF ratio and financing & loans loss coverage ratio also remained relatively unchanged at ~4% and ~170% respectively.

FYE Mar (MYR m)	FY19A	FY20A	FY21E	FY22E	FY23E
Operating income	200	221	236	245	254
Pre-provision profit	155	172	185	192	199
Core net profit	96	111	116	121	126
Core FDEPS (MYR)	0.28	0.32	0.32	0.34	0.35
Core FDEPS growth(%)	7.6	13.5	2.2	4.2	4.1
Net DPS (MYR)	0.09	0.11	0.12	0.12	0.13
Core FD P/E (x)	5.8	4.7	6.0	5.7	5.5
P/BV (x)	1.0	0.8	0.9	0.8	0.7
Net dividend yield (%)	5.5	7.4	5.9	6.2	6.4
Book value (MYR)	1.71	1.92	2.14	2.37	2.60
ROAE (%)	17.3	17.6	16.4	15.4	14.5
ROAA (%)	4.7	4.7	4.7	4.6	4.6
Consensus net profit	-	-	110	119	126
MKE vs. Consensus (%)	-	-	5.9	1.6	0.0

Yin Shao Yang samuel.y@maybank-ib.com (603) 2297 8916

# **BUY**

Share Price MYR 1.94
12m Price Target MYR 2.09 (+14%)
Previous Price Target MYR 2.09

#### **Company Description**

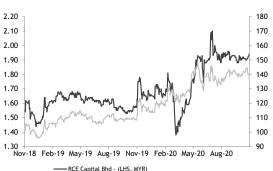
RCE Capital is principally involved in the provision of general financing services.

#### **Statistics**

52w high/low (MYR)	2.10/1.38
3m avg turnover (USDm)	0.1
Free float (%)	31.4
Issued shares (m)	380
Market capitalisation	MYR737.4N
	USD179 <i>N</i>

Major shareholders:
Cempaka Empayar Sdn. Bhd.
RCE Capital Bhd.
Employees Provident Fund
52.1%
6.1%
2.3%

#### Price Performance



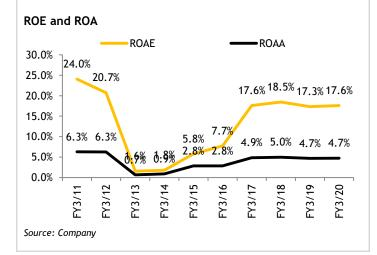
—— RCE Capital Bhd / Kuala Lumpur Composite Index - (RHS, %)

	-1M	-3M	-12M
Absolute (%)	1	3	23
Relative to index (%)	1	6	30

Source: FactSet

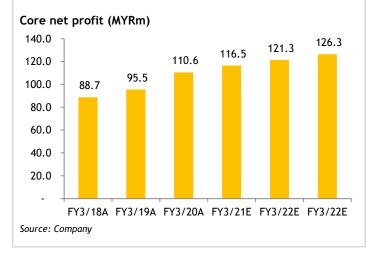
# Value Proposition

- RCE Capital provides personal financing, the ultimate customers being civil servants.
- With a gross financing balance of just MYR1.8b, we estimate that its market share is only 2%.
- Non-performing financing kept in check thanks to nondiscretionary direct salary deductions.
- Competitive advantage lies in fast financing processing turnaround time of 48 hours.
- ROE generation surpasses that of the average for the overall banking industry.



# **Financial Metrics**

- Introduced a better credit scoring model in 2013. Forecast gross financing growth of 3% p.a. over the next three years.
- Average financing yields may be peaking at 14-15% but average cost of funds is falling.
- Asset quality better than before. New financing are smaller in size (<MYR20k) and their NPF ratios are low (<2%).</li>
- Forecast stable three-year forward core net profit CAGR of 5% p.a.
- There is room for dividends to surprise to the upside as its DPR policy is only 20-40%.



# **Price Drivers**



Source: Company, Maybank Kim Eng

- 1. Proposed capital repayment of MYR0.075/shr and 4-into-1 share consolidation.
- 1QFY17 net profit surged 86% YoY as FY17 revenue grew 39% YoY.
- FY17 net profit surged 98% YoY as FY17 revenue grew 38% YoY.
- Concerns arise that the government may reduce the size of the civil service.
- 5. Movement Control Order lengthened time to process new customers, resulting in less financing disbursed.

# **Swing Factors**

# Upside

- Easing competition competitors have been reducing their exposure to personal financing.
- Lower cost of funds we estimate that every 25bps reduction in cost of funds will accrete 3% to earnings.
- Access to CCRIS if RCE Capital gains access to CCRIS, it can better assess customers' total indebtedness.

## Downside

- High household debt Household debt to GDP is elevated at >80% and may crimp customers' repayment ability.
- Need to leverage RCE Capital cannot take deposits and thus, has to assume debt to finance its financing.
- Asset-liability duration mismatch customers' repayment may not match RCE Capital's debt repayment.

samuel.y@maybank-ib.com



November 11, 2020

Figure 1: Summary Results Table

FY Mar (MYRm)	2QFY3/21	2QFY3/20	% YoY	1QFY3/21	% QoQ	6MFY3/21	6MFY3/20	% YoY
Interest/profit income	70.2	63.2	11.2	61.4	14.3	131.6	124.7	5.5
Other revenue	5.7	7.0	(18.5)	3.3	73.3	9.0	12.4	(27.1)
Revenue	75.9	70.2	8.2	64.7	17.3	140.6	137.1	2.6
Other income	4.8	5.2	(7.1)	5.6	(14.4)	10.4	10.0	4.1
Interest/profit expense applicable to revenue	-19.6	-20.2	(3.2)	-21.0	(6.7)	-40.6	-40.6	(0.0)
Directors' remuneration and staff costs	-5.3	-5.6	(6.1)	-5.7	(7.5)	-11.0	-13.1	(16.6)
Allowances for impairment loss on receivables, net	-5.7	-5.7	0.8	-7.2	(20.4)	-12.9	-10.2	26.5
Depreciation of plant and equipment and right-of-use asset	-0.8	-0.4	82.2	-0.8	3.9	-1.6	-0.9	83.6
Other expenses	-5.1	-6.6	(22.2)	-5.1	1.6	-10.2	-12.3	(16.9)
Finance costs	-0.1	-0.0	491.7	-0.1	(2.7)	-0.1	0	476.0
Profit before tax	44.2	36.8	20.0	30.6	44.4	74.7	70.1	6.7
Taxation	-11.2	-9.6	15.9	-7.8	43.9	-18.9	-18.8	0.7
Net profit	33.0	27.2	21.5	22.8	44.5	55.8	51.3	8.9
FD EPS (sen)	9.3	7.8	18.7	6.5	42.7	15.7	14.8	6.4
Net DPS (sen)	6.0	5.0	20.0	-	N/M	6.0	5.0	20.0
Financing & loans receivables, gross	1,802.2	1,778.8	1.3	1,788.2	0.8	1,802.2	1,778.8	1.3
(Allowance for impairment)	-131.4	-132.5	(0.8)	-131.8	(0.2)	-131.4	-132.5	(0.8)
Financing & loans receivables, net	1,670.7	1,646.2	1.5	1,656.5	0.9	1,670.7	1,646.2	1.5
	2QFY3/21	2QFY3/20	+/- ppt	1QFY3/21	+/- ppt	6MFY3/20	6MFY3/20	+/- ppt
Tax rate (%)	25.3	26.2	(0.9)	25.4	(0.1)	25.3	26.8	(1.5)
Gross NPF ratio (%)	4.2	4.4	(0.3)	4.4	(0.2)	4.2	4.4	(0.3)
Financing & loans loss coverage ratio (%)	174.6	167.7	6.9	168.5	6.1	174.6	167.7	6.9
Net gearing (%)	148.4	177.6	(29.2)	157.2	(8.8)	148.4	177.6	(29.2)

Source: Company

# Results analysis

- 2QFY21 net profit grew 22% YoY largely due to increase in early settlement income arising from higher refinancing activities by customers.
- Recall that the MCO resulted in decrease in early settlement income arising from lower refinancing activities by customers in 1QFY21.
- This is because the MCO, being a lockdown in all but name, restricted the movement of most customers.
- We gather many customers refinanced once the MCO was lifted, resulting in an increase in early settlement income in 2QFY21.
- 2QFY21 net profit surged 45% QoQ again largely due to the aforementioned and lower credit cost.

FYE 31 Mar	FY19A	FY20A	FY21E	FY22E	FY23E
Key Metrics					
Core P/E (x)	5.8	4.7	5.8	5.6	5.4
Core FD P/E (x)	5.8	4.7	6.0	5.7	5.5
P/BV (x)	1.0	0.8	0.9	0.8	0.7
P/NTA (x)	1.0	0.8	1.0	0.9	0.8
Net dividend yield (%)	5.5	7.4	5.9	6.2	6.4
INCOME STATEMENT (MYR m)					
Islamic banking income	164.2	187.0	200.5	208.2	216.2
Other income	35.8	34.2	36.0	37.1	38.2
Total non-interest income	200.0	221.2	236.5	245.3	254.4
Operating income	200.0	221.2	236.5	245.3	254.4
Staff costs	(21.4)	(24.2)	(25.6)	(26.3)	(27.1)
Other operating expenses	(23.8)	(25.0)	(26.3)	(27.1)	(27.8)
Operating expenses	(45.2)	(49.2)	(51.9)	(53.4)	(54.9)
Pre-provision profit	154.8	172.0	184.6	191.9	199.5
Other allowances	(23.7)	(23.1)	(27.7)	(28.5)	(29.4)
Associates & JV income	0.0	0.0	0.0	0.0	0.0
Pretax profit	131.1	148.9	156.9	163.4	170.1
Income tax	(35.6)	(38.3)	(40.4)	(42.1)	(43.8)
Reported net profit	95.5	110.6	116.5	121.3	126.3
Core net profit	95.5	110.6	116.5	121.3	126.3
BALANCE SHEET (MYR m)					
Cash & deposits with banks	492.4	620.2	698.7	779.3	861.5
Sec. under resale agreements	0.0	0.0	0.0	0.0	0.0
Derivatives financial assets	0.0	0.0	0.0	0.0	0.0
Dealing securities	0.0	0.0	0.0	0.0	0.0
Available-for-sale securities	0.0	0.0	0.0	0.0	0.0
Investment securities	0.0	0.0	0.0	0.0	0.0
Financing and advances	1,602.4	1,692.9	1,740.6	1,790.9	1,844.5
Fixed assets	4.5	7.3	8.7	10.1	11.4
Intangible assets	47.3	47.3	47.3	47.3	47.3
Other assets	79.5	63.3	63.3	63.3	63.3
Total assets	2,226.1	2,431.0	2,558.6	2,690.8	2,828.0
Derivatives financial instruments	0.0	0.0	0.0	0.0	0.0
Subordinated debt	0.0	0.0	0.0	0.0	0.0
Other securities in issue	1,005.2	1,059.1	1,060.0	1,060.0	1,060.0
Other borrowings	280.8	429.1	479.3	532.0	586.4
Other liabilities	356.6	269.5	269.8	270.0	270.2
Total liabilities	1,642.6	1,757.7	1,809.0	1,861.9	1,916.6
Share capital	154.5	172.2	172.2	172.2	172.2
Reserves	429.1	501.1	577.3	656.6	739.2
Shareholders' funds	583.5	673.4	749.6	828.9	911.4
Preference shares	0.0	0.0	0.0	0.0	0.0
Minority interest	0.0	0.0	0.0	0.0	0.0
Total equity	583.5	673.4	749.6	828.9	911.4
Total liabilities & equity	2,226.1	2,431,0	2,558.6	2,690.8	2,828.0

FYE 31 Mar	FY19A	FY20A	FY21E	FY22E	FY23E
Key Ratios					
Growth (%)					
Net interest income	na	na	na	na	na
Non-interest income	6.2	10.6	6.9	3.8	3.7
Operating expenses	9.4	8.9	5.5	2.9	2.9
Pre-provision profit	5.3	11.1	7.3	4.0	3.9
Core net profit	7.7	15.8	5.3	4.2	4.1
Gross loans	5.2	5.3	3.0	3.0	3.0
Customer deposits	na	na	na	na	na
Total assets	19.8	9.2	5.2	5.2	5.1
Profitability (%)					
Non-int. income/Total income	100.0	100.0	100.0	100.0	100.0
Cost/income	22.6	22.2	21.9	21.8	21.6
Liquidity (%)					
Loans/customer deposits	na	na	na	na	na
Asset quality (%)					
Gross NPL	4.4	4.1	4.3	4.4	4.4
Loan loss coverage	172.1	173.0	170.1	168.4	168.4
Capital adequacy (%)					
CET1	na	na	na	na	na
Tier 1 capital	na	na	na	na	na
Risk-weighted capital	na	na	na	na	na
Returns (%)					
ROAE	17.3	17.6	16.4	15.4	14.5
ROAA	4.7	4.7	4.7	4.6	4.6
Shareholders equity/assets	26.2	27.7	29.3	30.8	32.2

Source: Company; Maybank

## **Research Offices**

#### **ECONOMICS**

Suhaimi ILIAS Chief Economist Malaysia | Philippines | Global (603) 2297 8682 suhaimi\_ilias@maybank-ib.com

**CHUA Hak Bin** 

Regional Thematic Macroeconomist (65) 6231 5830 chuahb@maybank-ke.com.sg

LEE Ju Ye Singapore | Thailand (65) 6231 5844 leejuye@maybank-ke.com.sg

Linda LIU Singapore | Vietnam (65) 6231 5847 lindaliu@maybank-ke.com.sg

Dr Zamros DZULKAFLI (603) 2082 6818 zamros.d@maybank-ib.com

Ramesh LANKANATHAN (603) 2297 8685 ramesh@mavbank-ib.com

William POH (603) 2297 8683 william.poh@maybank-ib.com

FX

Saktiandi SUPAAT Head of FX Research (65) 6320 1379 saktiandi@mavb

Christopher WONG (65) 6320 1347 wongkl@maybank.com.sg

TAN Yanxi (65) 6320 1378 tanyx@maybank.com.sg

Fiona LIM

(65) 6320 1374 fionalim@maybank.com.sg

# STRATEGY

Anand PATHMAKANTHAN

(603) 2297 8783 anand.pathmakanthan@maybank-ib.com

#### FIXED INCOME

Winson PHOON, ACA (65) 6812 8807 winsonphoon@maybank-ke.com.sg

SE THO Mun Yi (603) 2074 7606 munyi.st@maybank-ib.com

#### **REGIONAL EQUITIES**

Anand PATHMAKANTHAN Head of Regional Equity Research (603) 2297 8783 anand.pathmakanthan@maybank-ib.com

WONG Chew Hann, CA Head of ASEAN Equity Research

(603) 2297 8686 wchewh@maybank-ib.com

**ONG Seng Yeow** Research, Technology & Innovation (65) 6231 5839 ongsengyeow@maybank-ke.com.sg

#### MAI AYSIA

Anand PATHMAKANTHAN Head of Research (603) 2297 8783 anand.pathmakanthan@maybank-ib.com

 Strategy Desmond CH'NG, BFP, FCA (603) 2297 8680

desmond.chng@maybank-ib.com
Banking & Finance

LIAW Thong Jung (603) 2297 8688 tjliaw@maybank-ib.com • Oil & Gas Services- Regional • Automotive

ONG Chee Ting, CA (603) 2297 8678 ct.ong@maybank-ib.com • Plantations - Regional

YIN Shao Yang, CPA (603) 2297 8916 samuel.y@maybank-ib.com • Gaming - Regional • Media • Aviation

TAN Chi Wei, CFA (603) 2297 8690 chiwei.t@maybank-ib.com • Power • Telcos

WONG Wei Sum, CFA (603) 2297 8679 weisum@maybank-ib.com Property

LEE Yen Ling (603) 2297 8691 lee.yl@maybank-ib.com • Glove • Ports • Shipping • Healthcare

Petrochemicals

Kevin WONG (603) 2082 6824 kevin.wong@maybank-ib.com • REITs • Technology

Jade TAM (603) 2297 8687 jade.tam@maybank-ib.com Consumer Staples & Discretionary

TEE Sze Chiah Head of Retail Research (603) 2082 6858 szechiah.t@maybank-ib.com

Nik Ihsan RAJA ABDULLAH, MSTA, CFTe (603) 2297 8694 nikmohdihsan.ra@maybank-ib.com Chartist

Amirah AZMI (603) 2082 8769 amirah.azmi@maybank-ib.com · Retail Research

#### SINGAPORE

Thilan WICKRAMASINGHE Head of Research (65) 6231 5840 thilanw@maybank-ke.com.sg • Banking & Finance - Regional

• Consumer

CHUA Su Tye (65) 6231 5842 chuasutye@maybank-ke.com.sg

• REITs - Regional

LAI Gene Lih, CFA (65) 6231 5832 laigenelih@maybank-ke.com.sg • Technology • Healthcare

Kareen CHAN (65) 6231 5926 kareenchan@maybank-ke.com.sg

TAN Chin Poh Head of Retail Research (65) 6231 5928 chinpoh@maybank-ke.com.sg

Eric ONG

(65) 6231 5924 ericong@maybank-ke.com.sg
• Retail Research

Matthew SHIM

(65) 6231 5929 matthewshim@maybank-ke.com.sg · Retail Research

INDIA

Jigar SHAH Head of Research (91) 22 4223 2632 jigars@maybank.com • Strategy • Oil & Gas • Automobile • Cement

Neerav DALAL (91) 22 4223 2606 neerav@maybank.com • Software Technology • Telcos

(91) 22 4223 2607 kshitiz@maybank.com
Banks

Vikram RAMALINGAM (91) 22 4223 2607 vikram@maybank.com
• Automobile • Media

INDONESIA

Isnaputra ISKANDAR Head of Research (62) 21 8066 8680 isnaputra.iskandar@maybank-ke.co.id Strategy • Metals & Mining • Cement
 Autos • Consumer • Utility

Rahmi MARINA (62) 21 8066 8689 rahmi.marina@maybank-ke.co.id

Banking & Finance

Aurellia SETIABUDI (62) 21 8066 8691 aurellia.setiabudi@maybank-ke.co.id · Property

Willy GOUTAMA (62) 21 8066 8500 willy.goutama@maybank-ke.co.id

**PHILIPPINES** 

Jacqui De JESUS (63) 2 8849 8844 jacquiannekelly.dejesus@maybank-atrke.com
• Conglomerates

Romel LIBO-ON

(63) 2 8849 8844 romel\_libo-on@maybank-atrke.com · Property

Fredrick De GUZMAN (63) 2 8849 8847 fredrickdaniel.deguzman@maybank.com
• Consumer • Banking & Finance

Bernadine B BAUTISTA (63) 2 8849 8847

bernadine.bautista@maybank.com • Utilities

#### THAILAND

Maria LAPIZ Head of Institutional Research Dir (66) 2257 0250 | (66) 2658 6300 ext 1399 Maria.L@maybank-ke.co.th

• Strategy • Consumer • Materials • Services

da TECHAHUSDIN, CFA (66) 2658 6300 ext 1395 jesada.t@maybank-ke.co.th • Banking & Finance

Kaushal LADHA, CFA (66) 2658 6300 ext 1392 Kaushal.l@maybank-ke.co.th • Oil & Gas - Regional

· Petrochemicals - Regional

Vanida GEISLER, CPA (66) 2658 6300 ext 1394 Vanida.G@maybank-ke.co.th Property

Yuwanee PROMMAPORN (66) 2658 6300 ext 1393 Yuwanee.P @maybank-ke.co.th

Ekachai TARAPORNTIP Head of Retail Research (66) 2658 5000 ext 1530 Ekachai.t@maybank-ke.co.th

Surachai PRAMUALCHAROENKIT (66) 2658 5000 ext 1470 Surachai.p@maybank-ke.co.th • Auto • Conmat • Contractor • Steel

Suttatip PEERASUB (66) 2658 5000 ext 1430 suttatip.p@maybank-ke.co.th Food & Beverage • Commerce

Jaroonpan WATTANAWONG (66) 2658 5000 ext 1404 jaroonpan.w@maybank-ke.co.th • Transportation • Small cap

Thanatphat SUKSRICHAVALIT (66) 2658 5000 ext 1401 thanaphat.s@maybank-ke.co.th
• Media • Electronics

Wijit ARAYAPISIT (66) 2658 5000 ext 1450 wijit.a@maybank-ke.co.th
• Strategist

Theerasate PROMPONG (66) 2658 5000 ext 1400 theerasate.p@maybank-ke.co.th • Equity Portfolio Strategist

Apiwat TAVESIRIVATE (66) 2658 5000 ext 1310 apiwat.t@maybank-ke.co.th · Chartist and TFEX

VIETNAM

Quan Trong Thanh (84 28) 44 555 888 ext 8184 thanh.quan@maybank-kimeng.com.vn

Hoang Huy, CFA (84 28) 44 555 888 ext 8181 hoanghuy@maybank-kimeng.com.vn Strategy

Le Nguyen Nhat Chuyen (84 28) 44 555 888 ext 8082 chuyen.le@maybank-kimeng.com.vn • Oil & Gas

Nguyen Thi Sony Tra Mi (84 28) 44 555 888 ext 8084 mi.nguyen@maybank-kimeng.com.vn

Tyler Manh Dung Nguyen (84 28) 44 555 888 ext 8180 dung.nguyen@maybank-kimeng.com.vn
• Utilities • Property

Nguyen Thi Ngan Tuyen Head of Retail Research (84 28) 44 555 888 ext 8081 tuyen.nguyen@maybank-kimeng.com.vn • Food & Beverage • Oil & Gas • Banking

Nguyen Thanh Lam (84 28) 44 555 888 ext 8086 thanhlam.nguyen@maybank-kimeng.com.vn
• Technical Analysis

#### APPENDIX I: TERMS FOR PROVISION OF REPORT, DISCLAIMERS AND DISCLOSURES

#### DISCLAIMERS

This research report is prepared for general circulation and for information purposes only and under no circumstances should it be considered or intended as an offer to sell or a solicitation of an offer to buy the securities referred to herein. Investors should note that values of such securities, if any, may fluctuate and that each security's price or value may rise or fall. Opinions or recommendations contained herein are in form of technical ratings and fundamental ratings. Technical ratings may differ from fundamental ratings as technical valuations apply different methodologies and are purely based on price and volume-related information extracted from the relevant jurisdiction's stock exchange in the equity analysis. Accordingly, investors' returns may be less than the original sum invested. Past performance is not necessarily a guide to future performance. This report is not intended to provide personal investment advice and does not take into account the specific investment objectives, the financial situation and the particular needs of persons who may receive or read this report. Investors should therefore seek financial, legal and other advice regarding the appropriateness of investing in any securities or the investment strategies discussed or recommended in this report.

The information contained herein has been obtained from sources believed to be reliable but such sources have not been independently verified by Maybank Investment Bank Berhad, its subsidiary and affiliates (collectively, "MKE") and consequently no representation is made as to the accuracy or completeness of this report by MKE and it should not be relied upon as such. Accordingly, MKE and its officers, directors, associates, connected parties and/or employees (collectively, "Representatives") shall not be liable for any direct, indirect or consequential losses or damages that may arise from the use or reliance of this report. Any information, opinions or recommendations contained herein are subject to change at any time, without prior notice.

This report may contain forward looking statements which are often but not always identified by the use of words such as "anticipate", "believe", "estimate", "intend", "plan", "expect", "forecast", "predict" and "project" and statements that an event or result "may", "will", "can", "should", "could" or "might" occur or be achieved and other similar expressions. Such forward looking statements are based on assumptions made and information currently available to us and are subject to certain risks and uncertainties that could cause the actual results to differ materially from those expressed in any forward looking statements. Readers are cautioned not to place undue relevance on these forward-looking statements. MKE expressly disclaims any obligation to update or revise any such forward looking statements to reflect new information, events or circumstances after the date of this publication or to reflect the occurrence of unanticipated events.

MKE and its officers, directors and employees, including persons involved in the preparation or issuance of this report, may, to the extent permitted by law, from time to time participate or invest in financing transactions with the issuer(s) of the securities mentioned in this report, perform services for or solicit business from such issuers, and/or have a position or holding, or other material interest, or effect transactions, in such securities or options thereon, or other investments related thereto. In addition, it may make markets in the securities mentioned in the material presented in this report. One or more directors, officers and/or employees of MKE may be a director of the issuers of the securities mentioned in this report to the extent permitted by law.

This report is prepared for the use of MKE's clients and may not be reproduced, altered in any way, transmitted to, copied or distributed to any other party in whole or in part in any form or manner without the prior express written consent of MKE and MKE and its Representatives accepts no liability whatsoever for the actions of third parties in this respect.

This report is not directed to or intended for distribution to or use by any person or entity who is a citizen or resident of or located in any locality, state, country or other jurisdiction where such distribution, publication, availability or use would be contrary to law or regulation. This report is for distribution only under such circumstances as may be permitted by applicable law. The securities described herein may not be eligible for sale in all jurisdictions or to certain categories of investors. Without prejudice to the foregoing, the reader is to note that additional disclaimers, warnings or qualifications may apply based on geographical location of the person or entity receiving this report.

#### Malaysia

Opinions or recommendations contained herein are in the form of technical ratings and fundamental ratings. Technical ratings may differ from fundamental ratings as technical valuations apply different methodologies and are purely based on price and volume-related information extracted from Bursa Malaysia Securities Berhad in the equity analysis.

#### Singapore

This report has been produced as of the date hereof and the information herein may be subject to change. Maybank Kim Eng Research Pte. Ltd. ("Maybank KERPL") in Singapore has no obligation to update such information for any recipient. For distribution in Singapore, recipients of this report are to contact Maybank KERPL in Singapore in respect of any matters arising from, or in connection with, this report. If the recipient of this report is not an accredited investor, expert investor or institutional investor (as defined under Section 4A of the Singapore Securities and Futures Act), Maybank KERPL shall be legally liable for the contents of this report, with such liability being limited to the extent (if any) as permitted by law.

#### **Thailand**

Except as specifically permitted, no part of this presentation may be reproduced or distributed in any manner without the prior written permission of Maybank Kim Eng Securities (Thailand) Public Company Limited. ("MBKET") accepts no liability whatsoever for the actions of third parties in this respect.

Due to different characteristics, objectives and strategies of institutional and retail investors, the research products of MBKET Institutional and Retail Research departments may differ in either recommendation or target price, or both. MBKET reserves the rights to disseminate MBKET Retail Research reports to institutional investors who have requested to receive it. If you are an authorised recipient, you hereby tacitly acknowledge that the research reports from MBKET Retail Research are first produced in Thai and there is a time lag in the release of the translated English version.

The disclosure of the survey result of the Thai Institute of Directors Association ("IOD") regarding corporate governance is made pursuant to the policy of the Office of the Securities and Exchange Commission. The survey of the IOD is based on the information of a company listed on the Stock Exchange of Thailand and the market for Alternative Investment disclosed to the public and able to be accessed by a general public investor. The result, therefore, is from the perspective of a third party. It is not an evaluation of operation and is not based on inside information. The survey result is as of the date appearing in the Corporate Governance Report of Thai Listed Companies. As a result, the survey may be changed after that date. MBKET does not confirm nor certify the accuracy of such survey result.

The disclosure of the Anti-Corruption Progress Indicators of a listed company on the Stock Exchange of Thailand, which is assessed by Thaipat Institute, is made in order to comply with the policy and sustainable development plan for the listed companies of the Office of the Securities and Exchange Commission. Thaipat Institute made this assessment based on the information received from the listed company, as stipulated in the form for the assessment of Anti-corruption which refers to the Annual Registration Statement (Form 56-1), Annual Report (Form 56-2), or other relevant documents or reports of such listed company. The assessment result is therefore made from the perspective of Thaipat Institute that is a third party. It is not an assessment of operation and is not based on any inside information. Since this assessment is only the assessment result as of the date appearing in the assessment result, it may be changed after that date or when there is any change to the relevant information. Nevertheless, MBKET does not confirm, verify, or certify the accuracy and completeness of the assessment result.

#### US

This third-party research report is distributed in the United States ("US") to Major US Institutional Investors (as defined in Rule 15a-6 under the Securities Exchange Act of 1934, as amended) only by Maybank Kim Eng Securities USA Inc ("Maybank KESUSA"), a broker-dealer registered in the US (registered under Section 15 of the Securities Exchange Act of 1934, as amended). All responsibility for the distribution of this report by Maybank KESUSA in the US shall be borne by Maybank KESUSA. This report is not directed at you if MKE is prohibited or restricted by any legislation or regulation in any jurisdiction from making it available to you. You should satisfy yourself before reading it that Maybank KESUSA is permitted to provide research material concerning investments to you under relevant legislation and regulations. All U.S. persons receiving and/or accessing this report and wishing to effect transactions in any security mentioned within must do so with: Maybank Kim Eng Securities USA Inc. 400 Park Avenue, 11th Floor, New York, New York 10022, 1-(212) 688-8886 and not with, the issuer of this report.



#### UK

This document is being distributed by Maybank Kim Eng Securities (London) Ltd ("Maybank KESL") which is authorized and regulated, by the Financial Conduct Authority and is for Informational Purposes only. This document is not intended for distribution to anyone defined as a Retail Client under the Financial Services and Markets Act 2000 within the UK. Any inclusion of a third party link is for the recipients convenience only, and that the firm does not take any responsibility for its comments or accuracy, and that access to such links is at the individuals own risk. Nothing in this report should be considered as constituting legal, accounting or tax advice, and that for accurate guidance recipients should consult with their own independent tax advisers.

#### **DISCLOSURES**

#### **Legal Entities Disclosures**

Malaysia: This report is issued and distributed in Malaysia by Maybank Investment Bank Berhad (15938- H) which is a Participating Organization of Bursa Malaysia Berhad and a holder of Capital Markets and Services License issued by the Securities Commission in Malaysia. Singapore: This report is distributed in Singapore by Maybank KERPL (Co. Reg No 198700034E) which is regulated by the Monetary Authority of Singapore. Indonesia: PT Maybank Kim Eng Securities ("PTMKES") (Reg. No. KEP-251/PM/1992) is a member of the Indonesia Stock Exchange and is regulated by the Financial Services Authority (Indonesia). Thailand: MBKET (Reg. No.0107545000314) is a member of the Stock Exchange of Thailand and is regulated by the Ministry of Finance and the Securities and Exchange Commission. Philippines: Maybank ATRKES (Reg. No.01-2004-00019) is a member of the Philippines Stock Exchange and is regulated by the Securities and Exchange Commission. Vietnam: Maybank Kim Eng Securities Limited (License Number: 117/GP-UBCK) is licensed under the State Securities Commission of Vietnam. Hong Kong: KESHK (Central Entity No AAD284) is regulated by the Securities and Futures Commission. India: Kim Eng Securities India Private Limited ("KESI") is a participant of the National Stock Exchange of India Limited and the Bombay Stock Exchange and is regulated by Securities and Exchange Board of India ("SEBI") (Reg. No. INZ000010538). KESI is also registered with SEBI as Category 1 Merchant Banker (Reg. No. INM 000011708) and as Research Analyst (Reg No: INH000000057) US: Maybank KESUSA is a member of/ and is authorized and regulated by the Financial Conduct Authority.

#### Disclosure of Interest

Malaysia: MKE and its Representatives may from time to time have positions or be materially interested in the securities referred to herein and may further act as market maker or may have assumed an underwriting commitment or deal with such securities and may also perform or seek to perform investment banking services, advisory and other services for or relating to those companies.

Singapore: As of 11 November 20020, Maybank KERPL and the covering analyst do not have any interest in any companies recommended in this research report.

Thailand: MBKET may have a business relationship with or may possibly be an issuer of derivative warrants on the securities /companies mentioned in the research report. Therefore, Investors should exercise their own judgment before making any investment decisions. MBKET, its associates, directors, connected parties and/or employees may from time to time have interests and/or underwriting commitments in the securities mentioned in this report.

Hong Kong: As of 11 November 20020, KESHK and the authoring analyst do not have any interest in any companies recommended in this research report.

India: As of 11 November 20020, and at the end of the month immediately preceding the date of publication of the research report, KESI, authoring analyst or their associate / relative does not hold any financial interest or any actual or beneficial ownership in any shares or having any conflict of interest in the subject companies except as otherwise disclosed in the research report.

In the past twelve months KESI and authoring analyst or their associate did not receive any compensation or other benefits from the subject companies or third party in connection with the research report on any account what so ever except as otherwise disclosed in the research report.

MKE may have, within the last three years, served as manager or co-manager of a public offering of securities for, or currently may make a primary market in issues of, any or all of the entities mentioned in this report or may be providing, or have provided within the previous 12 months, significant advice or investment services in relation to the investment concerned or a related investment and may receive compensation for the services provided from the companies covered in this report.

## **OTHERS**

#### **Analyst Certification of Independence**

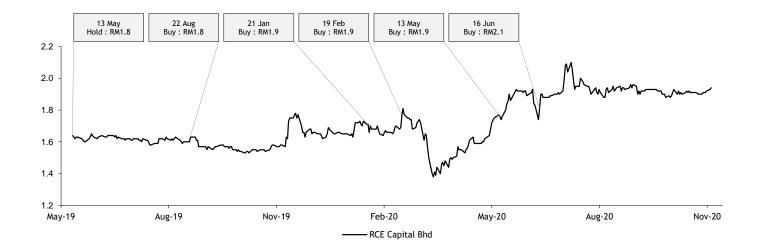
The views expressed in this research report accurately reflect the analyst's personal views about any and all of the subject securities or issuers; and no part of the research analyst's compensation was, is or will be, directly or indirectly, related to the specific recommendations or views expressed in the report.

#### Reminder

Structured securities are complex instruments, typically involve a high degree of risk and are intended for sale only to sophisticated investors who are capable of understanding and assuming the risks involved. The market value of any structured security may be affected by changes in economic, financial and political factors (including, but not limited to, spot and forward interest and exchange rates), time to maturity, market conditions and volatility and the credit quality of any issuer or reference issuer. Any investor interested in purchasing a structured product should conduct its own analysis of the product and consult with its own professional advisers as to the risks involved in making such a purchase.

No part of this material may be copied, photocopied or duplicated in any form by any means or redistributed without the prior consent of MKE.

## Historical recommendations and target price: RCE Capital Bhd (RCE MK)



# **Definition of Ratings**

Maybank Kim Eng Research uses the following rating system

BUY Return is expected to be above 10% in the next 12 months (including dividends)

HOLD Return is expected to be between 0% to 10% in the next 12 months (including dividends)

HOLD Return is expected to be between 0% to 10% in the next 12 months (including dividends)

SELL Return is expected to be below 0% in the next 12 months (including dividends)

## **Applicability of Ratings**

The respective analyst maintains a coverage universe of stocks, the list of which may be adjusted according to needs. Investment ratings are only applicable to the stocks which form part of the coverage universe. Reports on companies which are not part of the coverage do not carry investment ratings as we do not actively follow developments in these companies.



# Malaysia

Maybank Investment Bank Berhad (A Participating Organisation of Bursa Malaysia Securities Berhad) 33rd Floor, Menara Maybank, 100 Jalan Tun Perak, 50050 Kuala Lumpur Tel: (603) 2059 1888;

Fax: (603) 2078 4194

Stockbroking Business: Level 8, Tower C, Dataran Maybank, No.1, Jalan Maarof 59000 Kuala Lumpur Tel: (603) 2297 8888 Fax: (603) 2282 5136

# Philippines

Maybank ATR Kim Eng Securities Inc. 17/F, Tower One & Exchange Plaza Ayala Triangle, Ayala Avenue Makati City, Philippines 1200

Tel: (63) 2 8849 8888 Fax: (63) 2 8848 5738

# South Asia Sales Trading

Kevin Foy Regional Head Sales Trading kevinfoy@maybank-ke.com.sg Tel: (65) 6636-3620 US Toll Free: 1-866-406-7447

#### Indonesia

lwan Atmadjaja iatmadjaja2@bloomberg.net (62) 21 8066 8555

New York James Lynch jlynch@maybank-keusa.com Tel: (212) 688 8886

**Philippines** Keith Roy

keith\_roy@maybank-atrke.com

Tel: (63) 2 848-5288

# Singapore

Maybank Kim Eng Securities Pte Ltd Maybank Kim Eng Research Pte Ltd 50 North Canal Road Singapore 059304

Tel: (65) 6336 9090

# Hong Kong

Kim Eng Securities (HK) Ltd 28/F, Lee Garden Three, 1 Sunning Road, Causeway Bay, Hong Kong

Tel: (852) 2268 0800 Fax: (852) 2877 0104

# Thailand

Maybank Kim Eng Securities (Thailand) Public Company Limited 999/9 The Offices at Central World, 20<sup>th</sup> - 21<sup>st</sup> Floor, Rama 1 Road Pathumwan, Bangkok 10330, Thailand

Tel: (66) 2 658 6817 (sales) Tel: (66) 2 658 6801 (research)

#### North Asia Sales Trading

Andrew Lee andrewlee@kimeng.com.hk Tel: (852) 2268 0283 US Toll Free: 1 877 837 7635

London  $Greg\ Smith$ gsmith@maybank-ke.co.uk Tel: (44) 207-332-0221

India Sanjay Makhija sanjaymakhija@maybank-ke.co.in Tel: (91)-22-6623-2629

# London

Maybank Kim Eng Securities (London) Ltd PNB House 77 Queen Victoria Street London EC4V 4AY, UK

Tel: (44) 20 7332 0221 Fax: (44) 20 7332 0302

## Indonesia

PT Maybank Kim Eng Securities Sentral Senayan III, 22<sup>nd</sup> Floor Jl. Asia Afrika No. 8 Gelora Bung Karno, Senayan Jakarta 10270, Indonesia

Tel: (62) 21 2557 1188 Fax: (62) 21 2557 1189

#### **Vietnam**

Maybank Kim Eng Securities Limited 4A-15+16 Floor Vincom Center Dong Khoi, 72 Le Thanh Ton St. District 1 Ho Chi Minh City, Vietnam

Tel: (84) 844 555 888 Fax: (84) 8 38 271 030

# New York

Maybank Kim Eng Securities USA 400 Park Avenue, 11th Floor New York, New York 10022, U.S.A.

Tel: (212) 688 8886 Fax: (212) 688 3500

# India

Kim Eng Securities India Pvt Ltd 1101, 11th floor, A Wing, Kanakia Wall Street, Chakala, Andheri Kurla Road, Andheri East, Mumbai City - 400 093, India

Tel: (91) 22 6623 2600 Fax: (91) 22 6623 2604

#### Saudi Arabia

In association with Anfaal Capital Ground Floor, KANOO Building No.1 - Al-Faisaliyah, Madina Road, P.O.Box 126575 Jeddah 21352 Kingdom of Saudi Arabia

Tel: (966) 920023423

www.maybank-ke.com | www.maybank-keresearch.com