

2 April 2025

# RCE Capital (RCE MK)

# **Erring On The Side Of Caution**

Financial Services | Banks

# Neutral (Maintained)

Target Price (Return):	MYR1.25 (-6.0%)
Price (Market Cap):	MYR1.33 (USD440m)
ESG score:	3.0 (out of 4)
Avg Daily Turnover (MYR/USD)	0.70m/0.16m

# Analysts

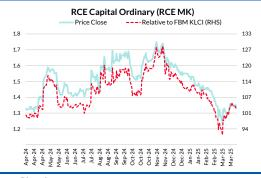
Nabil Thoo +603 2302 8123 nabil.thoo@rhbgroup.com



David Chong CFA +603 2302 8106 david.chongvc@rhbgroup.com

## Share Performance (%)

	YTD	1m	3m	6m	12m
Absolute	(14.2)	3.1	(14.2)	(17.4)	2.7
Relative	(6.4)	7.0	(7.2)	(8.6)	3.8
52-wk Price	low/high (M)	YR)		1.23	-1.75



Source: Bloomberg

- Keep NEUTRAL and MYR1.25 TP (6% downside), and c.6% FY26F (Mar) yield. We recently met with RCE Capital's management team, and we noted a tone of caution particularly on the asset quality front outweighing the recent strong demand for financing supported by the revision to civil servants' salaries. Given the counter's premium valuation (2.2x P/BV vs 18% ROE) and uncertain asset quality outlook, we maintain our NEUTRAL rating.
- A strong quarter for disbursements... Demand for financing from civil servants saw a spike in 4QFY25 following the c.8% increase to civil servants' salaries in Dec 2024 on top of seasonality effects. In fact, financing disbursements in Jan 2025 reached an all-time (monthly) high for the group. While this came off slightly in February, March is expected to be another strong month for disbursements. All in, management looks to end its financial year with flat gross receivables growth, implying a decent 2% QoQ rise in 4QFY25. This, we think, should be positive for both financing and non-financing (from upfront fees on disbursements) income, and should help RCE post its strongest quarter in the financial year our forecast is for RCE to record a net profit of MYR39m in 4QFY25, ie up 34% YoY and 27% MoM.
- ...but not out of the woods yet. Despite the recent dismantling of a financial syndicate targeting civil servants, RCE is still opting to err on the side of caution for now. Based on a preliminary assessment of its portfolio, customers directly exposed to the financial syndicate were minimal, though there may still be unidentified affected accounts on its books that could turn impaired. Encouragingly, the accounts already identified as affected by the syndicate are still performing, though full provisions have already been made out of prudence.
- Asset quality still an area of concern. In addition to the above, management
  observed that early retirements and exits from the civil service have not
  improved post salary revision. Bankruptcy cases among civil servants are on
  the rise, including a rising trend of self-declared bankruptcies. All of these will
  force borrowers to drop off from RCE's salary deduction scheme, whereupon
  full provisions for the accounts will need to be made.
- Other meeting highlights. RCE expects minimal impact from the establishment of the Consumer Credit Commission (tabled in parliament in early March), as it already adheres to strict governance rules as a public-listed firm. Elsewhere, the proposed abolishment of Rule of 78 on flat rate financing products is also unlikely to have a material impact on the group, since it already provides rebates and discounts on early settlements. Lastly, management reaffirmed its commitment to paying out 60-80% of its earnings as dividends in the upcoming Mar 2025 quarter. We expect RCE to declare a final DPS of 3.5 sen (1HFY25: 3.0 sen) under a 75% payout ratio assumption.

Forecasts and Valuation	Mar-23	Mar-24	Mar-25F	Mar-26F	Mar-27F
Reported net profit (MYRm)	139	139	128	154	160
Net profit growth (%)	4.2	(0.0)	(7.8)	20.2	4.0
Recurring net profit (MYRm)	139	139	128	154	160
Recurring EPS (MYR)	0.09	0.09	0.09	0.10	0.11
BVPS (MYR)	0.55	0.56	0.58	0.61	0.63
DPS (MYR)	0.15	0.07	0.07	0.08	0.08
Recurring P/E (x)	14.12	14.21	15.23	12.67	12.19
P/B (x)	2.43	2.38	2.28	2.17	2.10
Dividend Yield (%)	11.2	5.6	4.9	5.9	6.2
Return on average equity (%)	16.5	17.0	15.2	17.6	17.5
Source: Company data, RHB					

# Overall ESG Score: 3.0 (out of 4)

E Score: 2.7 (GOOD) S Score: 3.0 (GOOD)

G Score: 3.7 (EXCELLENT)

Please refer to the ESG analysis on the next page

## Note:

Small cap stocks are defined as companies with a market capitalisation of less than USD0.5bn.



Financial Services | Banks

# 2 April 2025

# **Emissions And ESG**

Trend	ana	lysis

RCE began disclosing Scope 3 emissions in the FY24 annual report. Meanwhile, Scope 1 and Scope 2 emissions showed a slight YoY decline as a result of its various climate change management strategies.

Emissions (tCO2e)	Mar-22	Mar-23	Mar-24	Mar-25
Scope 1	16	19	22	na
Scope 2	150	155	152	na
Scope 3	-	-	377	na
Total emissions	166	174	551	na

Source: Company data, RHE

# Latest ESG-Related Developments

**Scope 3 emissions reporting:** RCE began disclosing internal Scope 3 emissions data in its FY24 annual report, where it tracks employee commuting data based on recommendations from the GHG protocol.

**Emphasis on employee development:** RCE's employees enjoyed an average of 32 training hours per employee, an increase of 8 hours YoY, on topics such as leadership development, regulatory and technical skills, and special interest topics.

# **ESG Unbundled**

# Overall ESG Score: 3.0 (out of 4)

## Last Updated: 16 Aug 2024

## E Score: 2.7 (GOOD)

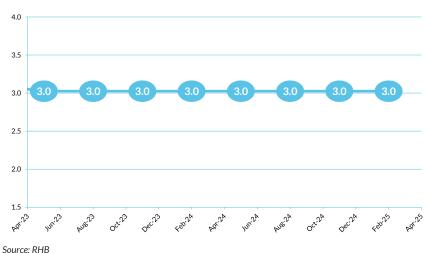
RCE's emissions intensity (on both an absolute and per employee basis) demonstrated a decrease in FY24 (Mar) underpinned by the group's proactive climate change management strategies. The group has also begun reporting its Scope 3 emissions in FY24 based on cross-sector tools provided by the GHG Protocol.

## S Score: 3.0 (GOOD)

RCE places strong focus on employee development - its employees enjoyed an average of 32 training hours in FY23, compared to 24 hours in FY22. The group, in collaboration with Yayasan Azman Hashim, provides study grants and scholarships to deserving underprivileged students to pursue Chartered Accountancy certifications. To date, MYR572,000 has been distributed under the programme.

## G Score: 3.7 (EXCELLENT)

4 out of 8 members of the Board of Directors (ex-CEO) are independent directors, while all members are non-executive. Board members have a maximum allowed tenure of 9 years, to facilitate Board refreshment.



# **ESG Rating History**

Asia Malaysia **Financial Services RCE** Capital RCE MK Neutral

# **Financial Exhibits**

Financial Services | Banks

	Financial summary (MYR)	Mar-23	Mar-24	Mar-25F	Mar-26F	Mar-27F
	EPS	0.09	0.09	0.09	0.10	0.11
	Recurring EPS	0.09	0.09	0.09	0.10	0.11
	DPS	0.15	0.07	0.07	0.08	0.08
	BVPS	0.55	0.56	0.58	0.61	0.63
	Valuation metrics	Mar-23	Mar-24	Mar-25F	Mar-26F	Mar-27F
	Recurring P/E (x)	14.12	14.21	15.23	12.67	12.19
	P/B (x)	2.4	2.4	2.3	2.2	2.1
are:	Dividend Yield (%)	11.2	5.6	4.9	5.9	6.2
		11.2	5.0	4.7	5.7	0.2
owth rate.	Income statement (MYRm)	Mar-23	Mar-24	Mar-25F	Mar-26F	Mar-27
	Interest income	281	291	301	312	330
	Interest expense	(90)	(99)	(103)	(109)	(115
most sensitive to changes in:	Net interest income	190	192	198	202	216
bles;	Non interest income	71	89	65	101	103
ances; 5.	Total operating income	261	281	263	303	319
·-	Overheads	(49)	(66)	(63)	(68)	(73
	Pre-provision operating profit	213	215	200	235	245
	Loan impairment allowances	(29)	(30)	(29)	(30)	(32
ected financing growth;	Pre-tax profit	184	185	171	205	213
cted credit costs; and	Taxation	(45)	(46)	(43)	(51)	(53
pect net financing margin.	Reported net profit	139	139	128	154	160
upside risk.	Recurring net profit	139	139	128	154	160
מאסומב דוסה.	Profitability ratios	Mar-23	Mar-24	Mar-25F	Mar-26F	Mar-27
	Return on average assets (%)	4.9	4.7	4.2	4.8	4.8
ancing services to civil servants	Return on average equity (%)	16.5	17.0	15.2	17.6	17.5
ia direct salary deductions. Its	Return on IEAs (%)	10.3	17.0	10.4	17.5	17.5
Payment unit offers payroll	Cost of funds (%)	4.6	4.7	4.7	4.8	4.8
services for government	Net interest spread (%)	5.7	5.4	5.6	5.7	5.7
e purview of the Accountant		7.0	6.7			6.9
	Net interest margin (%) Non-interest income / total income (%)	27.1	31.6	6.8 24.7	6.8 33.2	32.3
		18.7	23.4	24.7	22.5	23.1
	Cost to income ratio (%)	147	147	140	140	
	Credit cost (bps)	147	147	140	140	140
	Balance sheet (MYRm)	Mar-23	Mar-24	Mar-25F	Mar-26F	Mar-27
	Total gross loans	2,021	2,100	2,079	2,204	2,358
	Other interest earning assets	854	800	822	845	869
	Total gross IEAs	2,875	2,900	2,901	3,049	3,227
	Total provisions	(122)	(128)	(139)	(151)	(165
	Net loans to customers	1,899	1,973	1,940	2,053	2,194
	Total net IEAs	2,753	2,772	2,762	2,898	3,062
	Total non-IEAs	194	223	363	381	367
	Total assets	2,947	2,996	3,125	3,280	3,429
	Other interest-bearing liabilities	2,092	2,120	2,226	2,337	2,454
	Total IBLs	2,092	2,120	2,226	2,337	2,454
	Total non-IBLs	50	46	45	46	47
	Total liabilities	2,141	2,166	2,271	2,383	2,501
	Share capital	202	202	202	202	202
	Shareholders' equity	806	830	854	897	929
	Asset quality and capital	Mar-23	Mar-24	Mar-25F	Mar-26F	Mar-27
	Reported NPLs / gross cust loans (%)	3.8	3.7	3.8	3.8	3.8
	Total provisions / reported NPLs (%)	157.8	165.8	175.9	180.2	184.0

Small Cap

**Asean Research** 

Source: Company data, RHB

# Valuation basis Our GGM assumptions a

i. CoE of 10.0%;

- ii. ROE of 17.2%;
- iii. 3.5% long-term gro

# Key drivers

- Our FY25 forecasts are n
  - i. Growth in receivab
  - ii. Impairment allowa
- iii. Financing margins.

## Key risks

- The upside risks include:
  - i. Greater-than-expe
  - ii. Lower-than-expect
  - iii. Stronger-than-exp

The converse represents

# Company Profile

RCE provides general fina - repayments are done vi wholly-owned EXP Pa collection management departments under the General's Department.

See important disclosures at the end of this repo	rt



2 April 2025

# **Financial Services | Banks**

# Valuation and TP

Our TP of MYR1.25 is based on a GGM-derived P/BV of 2.10x, just above +1SD from the mean, and includes a 0% ESG premium/discount. No changes were made to our earnings forecasts and GGM inputs.

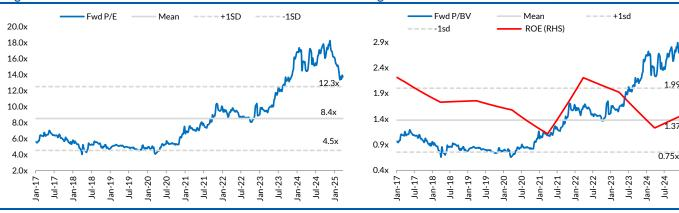
Despite expectations of a strong 4QFY25 financial performance, we think RCE's medium-tolonger term outlook could be challenging, mostly due to persistent pressures on the asset quality front. The counter is also trading at a premium to its peers (2.2x P/BV and 14x P/E, vs peers' 1.0-1.1x P/BV and 7-11x P/E). However, we think downside risk to share price performance is limited, given RCE's attractive dividend yields of c.6%.

## Figure 1: GGM valuation

Cost of equity (COE) computation:		Sustainable ROE (%)	17.2
Risk free rate (%)	4.0	COE (%)	10.0
Equity premium (%)	5.3	Long-term growth (g)	3.5
Beta (x)	1.2	Implied P/BV (x)	2.10
Cost of equity - CAPM (%)	10.0	BVPS – CY25F	MYR0.60
		Intrinsic value	MYR1.27
ESG premium/(discount) (%)	0.0	ESG premium/(discount)	MYR0.00
		TP (rounded)	MYR1.25

Source: Company data, RHB





Source: Bloomberg, RHB

Source: Bloomberg, RHB

Figure 3: RCE's 12-month forward P/BV vs ROE

# **Recommendation Chart**



Source: RHB, Bloomberg

Date	Recommendation	Target Price	Price
2025-02-25	Neutral	1.25	1.27
2024-11-21	Sell	1.25	1.70
2024-08-16	Sell	2.70	1.57
2024-05-27	Sell	2.40	1.45
2024-02-08	Sell	2.40	1.57
2024-01-12	Sell	2.30	1.55
2023-11-23	Sell	2.30	1.34
2023-08-15	Neutral	2.20	1.14
2023-05-24	Neutral	1.95	1.00
2023-02-15	Neutral	1.95	0.93
2022-11-22	Neutral	1.95	0.94
2022-08-12	Buy	1.92	0.82
2022-05-31	Buy	2.00	0.88
2022-02-25	Buy	1.90	0.85
2021-11-10	Neutral	3.90	1.01

Source: RHB, Bloomberg



(%)

19

18

17

16

15

14

90

1.37x

Jan-25 -

### **RHB** Guide to Investment Ratings

Buy:	Share price may exceed 10% over the next 12 months
Trading Buy:	Share price may exceed 15% over the next 3 months, however longer-
	term outlook remains uncertain
Neutral:	Share price may fall within the range of +/- 10% over the next
	12 months
Take Profit:	Target price has been attained. Look to accumulate at lower levels
Sell:	Share price may fall by more than 10% over the next 12 months
Not Rated:	Stock is not within regular research coverage

### **Investment Research Disclaimers**

RHB has issued this report for information purposes only. This report is intended for circulation amongst RHB and its affiliates' clients generally or such persons as may be deemed eligible by RHB to receive this report and does not have regard to the specific investment objectives, financial situation and the particular needs of any specific person who may receive this report. This report is not intended, and should not under any circumstances be construed as, an offer or a solicitation of an offer to buy or sell the securities referred to herein or any related financial instruments.

This report may further consist of, whether in whole or in part, summaries, research, compilations, extracts or analysis that has been prepared by RHB's strategic, joint venture and/or business partners. No representation or warranty (express or implied) is given as to the accuracy or completeness of such information and accordingly investors should make their own informed decisions before relying on the same.

This report is not directed to, or intended for distribution to or use by, any person or entity who is a citizen or resident of or located in any locality, state, country or other jurisdiction where such distribution, publication, availability or use would be contrary to the applicable laws or regulations. By accepting this report, the recipient hereof (i) represents and warrants that it is lawfully able to receive this document under the laws and regulations of the jurisdiction in which it is located or other applicable laws and (ii) acknowledges and agrees to be bound by the limitations contained herein. Any failure to comply with these limitations may constitute a violation of applicable laws.

All the information contained herein is based upon publicly available information and has been obtained from sources that RHB believes to be reliable and correct at the time of issue of this report. However, such sources have not been independently verified by RHB and/or its affiliates and this report does not purport to contain all information that a prospective investor may require. The opinions expressed herein are RHB's present opinions only and are subject to change without prior notice. RHB is not under any obligation to update or keep current the information and opinions expressed herein or to provide the recipient with access to any additional information. Consequently, RHB does not guarantee, represent or warrant, expressly or impliedly, as to the adequacy, accuracy, reliability, fairness or completeness of the information and opinion contained in this report. Neither RHB (including its officers, directors, associates, connected parties, and/or employees) nor does any of its agents accept any liability for any direct, indirect or consequential losses, loss of profits and/or damages that may arise from the use or reliance of this resport. Any such responsibility or liability is hereby expressly disclaimed.

Whilst every effort is made to ensure that statement of facts made in this report are accurate, all estimates, projections, forecasts, expressions of opinion and other subjective judgments contained in this report are based on assumptions considered to be reasonable and must not be construed as a representation that the matters referred to therein will occur. Different assumptions by RHB or any other source may yield substantially different results and recommendations contained on one type of research product may differ from recommendations contained in other types of research. The performance of currencies may affect the value of, or income from, the securities or any other financial instruments referenced in this report. Holders of depositary receipts backed by the securities discussed in this report assume currency risk. Past performance is not a guide to future performance. Income from investments may fluctuate. The price or value of the investments to which this report relates, either directly or indirectly, may fall or rise against the interest of investors.

This report may contain comments, estimates, projections, forecasts and expressions of opinion relating to macroeconomic research published by RHB economists of which should not be considered as investment ratings/advice and/or a recommendation by such economists on any securities discussed in this report.

This report does not purport to be comprehensive or to contain all the information that a prospective investor may need in order to make an investment decision. The recipient of this report is making its own independent assessment and decisions regarding any securities or financial instruments referenced herein. Any investment discussed or recommended in this report may be unsuitable for an investor depending on the investor's specific investment objectives and financial position. The material in this report is general information intended for recipients who understand the risks of investing in financial instruments. This report does not take into account whether an investment or course of action and any associated risks are suitable for the recipient. Any recommendations contained in this report must therefore not be relied upon as investment advice based on the recipient's personal circumstances. Investors should make their own independent evaluation of the information contained herein, consider their own investment objective, financial situation and particular needs and seek their own financial, business, legal, tax and other advice regarding the appropriateness of investing in any securities or the investment strategies discussed or recommended in this report.

This report may contain forward-looking statements which are often but not always identified by the use of words such as "believe", "estimate", "intend" and "expect" and statements that an event or result "may", "will" or "might" occur or be achieved and other similar expressions. Such forward-looking statements are based on assumptions made and information currently available to RHB and are subject to known and unknown risks, uncertainties and other factors which may cause the actual results, performance or achievement to be materially different from any future results, performance or achievement, expressed or implied by such forward-looking statements. Caution should be taken with respect to such statements and recipients of this report should not place undue reliance on any such forward-looking statements, whether as a result of new information, future events or circumstances after the date of this publication or to reflect the occurrence of unanticipated events.

The use of any website to access this report electronically is done at the recipient's own risk, and it is the recipient's sole responsibility to take precautions to ensure that it is free from viruses or other items of a destructive nature. This report may also provide the addresses of, or contain hyperlinks to, websites. RHB takes no responsibility for the content contained therein. Such addresses or hyperlinks (including addresses or hyperlinks to RHB own website material) are provided solely for the recipient's convenience. The information and the content of the linked site do not in any way form part of this report. Accessing such website or following such link through the report or RHB website shall be at the recipient's own risk.

This report may contain information obtained from third parties. Third party content providers do not guarantee the accuracy, completeness, timeliness or availability of any information and are not responsible for any errors or omissions (negligent or otherwise), regardless of the cause, or for the results obtained from the use of such content. Third party content providers give no express or implied warranties, including, but not limited to, any warranties of merchantability or fitness for a particular purpose or use. Third party content providers shall not be liable for any direct, indirect, incidental, exemplary, compensatory, punitive, special or consequential damages, costs, expenses, legal fees, or losses (including lost income or profits and opportunity costs) in connection with any use of their content.

The research analysts responsible for the production of this report hereby certifies that the views expressed herein accurately and exclusively reflect his or her personal views and opinions about any and all of the issuers or securities analysed in this report and were prepared independently and autonomously. The research analysts that authored this report are precluded by RHB in all circumstances from trading in the securities or other financial instruments referenced in the report, or from having an interest in the company(ies) that they cover.

The contents of this report is strictly confidential and may not be copied, reproduced, published, distributed, transmitted or passed, in whole or in part, to any other person without the prior express written consent of RHB and/or its affiliates. This report has been delivered to RHB and its affiliates' clients for information purposes only and upon the express understanding that such parties will use it only for the purposes set forth above. By electing to view or accepting a copy of this report, the recipients have agreed that they will not print, copy, videotape, record, hyperlink, download, or otherwise attempt to reproduce or re-transmit (in any form including hard copy or electronic distribution format) the contents of this report. RHB and/or its affiliates accepts no liability whatsoever for the actions of third parties in this respect.

The contents of this report are subject to copyright. Please refer to Restrictions on Distribution below for information regarding the distributors of this report. Recipients must not reproduce or disseminate any content or findings of this report without the express permission of RHB and the distributors.

The securities mentioned in this publication may not be eligible for sale in some states or countries or certain categories of investors. The recipient of this report should have regard to the laws of the recipient's place of domicile when contemplating transactions in the securities or other financial instruments referred to herein. The securities discussed in this report may not have been registered in such jurisdiction. Without prejudice to the foregoing, the recipient is to note that additional disclaimers, warnings or qualifications may apply based on geographical location of the person or entity receiving this report.

The term "RHB" shall denote, where appropriate, the relevant entity distributing or disseminating the report in the particular jurisdiction referenced below, or, in every other case, RHB Investment Bank Berhad and its affiliates, subsidiaries and related companies.

### **RESTRICTIONS ON DISTRIBUTION**

### Malaysia

This report is issued and distributed in Malaysia by RHB Investment Bank Berhad ("RHBIB"). The views and opinions in this report are our own as of the date hereof and is subject to change. If the Financial Services and Markets Act of the United Kingdom or the rules of the Financial Conduct Authority apply to a recipient, our obligations owed to such recipient therein are unaffected. RHBIB has no obligation to update its opinion or the information in this report.

#### Indonesia

This report is issued and distributed in Indonesia by PT RHB Sekuritas Indonesia. This research does not constitute an offering document and it should not be construed as an offer of securities in Indonesia. Any securities offered or sold, directly or indirectly, in Indonesia or to any Indonesian citizen or corporation (wherever located) or to any



Indonesian resident in a manner which constitutes a public offering under Indonesian laws and regulations must comply with the prevailing Indonesian laws and regulations.

### Singapore

This report is issued and distributed in Singapore by RHB Bank Berhad (through its Singapore branch) which is an exempt capital markets services entity and an exempt financial adviser regulated by the Monetary Authority of Singapore. RHB Bank Berhad (through its Singapore branch) may distribute reports produced by its respective foreign entities, affiliates or other foreign research houses pursuant to an arrangement under Regulation 32C of the Financial Advisers Regulations. Where the report is distributed in Singapore to a person who is not an Accredited Investor, Expert Investor or an Institutional Investor, RHB Bank Berhad (through its Singapore branch) accepts legal responsibility for the contents of the report to such persons <u>only to the extent required by law</u>. Singapore recipients <u>should</u> contact RHB Bank Berhad (through its Singapore branch) in respect of any matter arising from or in connection with the report.

### **United States**

This report was prepared by RHB is meant for distribution solely and directly to "major" U.S. institutional investors as defined under, and pursuant to, the requirements of Rule 15a-6 under the U.S. Securities and Exchange Act of 1934, as amended (the "Exchange Act") via a registered U.S. broker-dealer as appointed by RHB from time to time. Accordingly, any access to this report via Bursa Marketplace or any other Electronic Services Provider is not intended for any party other than "major" US institutional investors (via a registered U.S broker-dealer), nor shall be deemed as solicitation by RHB in any manner. RHB is not registered as a broker-dealer in the United States and currently has not appointed a U.S. broker-dealer. Additionally, RHB does not offer brokerage services to U.S. persons. Any order for the purchase or sale of all securities discussed herein must be placed with and through a registered U.S. broker-dealer as appointed by RHB from time to time as required by the Exchange Act Rule 15a-6. For avoidance of doubt, RHB reiterates that it has not appointed any U.S. broker-dealer during the issuance of this report. This report is confidential and not intended for distribution to, or use by, persons other than the recipient and its employees, agents and advisors, as applicable. Additionally, where research is distributed via Electronic Service Provider, the analysts whose names appear in this report are not registered or qualified as research analysts in the United States and are not associated persons of any registered U.S. broker-dealer as appointed by RHB from time to time and therefore may not be subject to any applicable restrictions under Financial Industry Regulatory Authority ("FINRA") rules on communications with a subject company, public appearances and personal trading. Investing in any non-U.S. securities or related financial instruments discussed in this research report may present certain risks. The securities of non-U.S. issuers may not be registered with, or be subject to the regulations of, the U.S. Securities and Exchange Commission. Information on non-U.S. securities or related financial instruments may be limited. Foreign companies may not be subject to audit and reporting standards and regulatory requirements comparable to those in the United States. The financial instruments discussed in this report may not be suitable for all investors. Transactions in foreign markets may be subject to regulations that differ from or offer less protection than those in the United States.

## DISCLOSURE OF CONFLICTS OF INTEREST

RHB Investment Bank Berhad, its subsidiaries (including its regional offices) and associated companies, ("RHBIB Group") form a diversified financial group, undertaking various investment banking activities which include, amongst others, underwriting, securities trading, market making and corporate finance advisory.

As a result of the same, in the ordinary course of its business, any member of the RHBIB Group, may, from time to time, have business relationships with, hold any positions in the securities and/or capital market products (including but not limited to shares, warrants, and/or derivatives), trade or otherwise effect transactions for its own account or the account of its customers or perform and/or solicit investment, advisory or other services from any of the subject company(ies) covered in this research report.

While the RHBIB Group will ensure that there are sufficient information barriers and internal controls in place where necessary, to prevent/manage any conflicts of interest to ensure the independence of this report, investors should also be aware that such conflict of interest may exist in view of the investment banking activities undertaken by the RHBIB Group as mentioned above and should exercise their own judgement before making any investment decisions.

In Singapore, investment research activities are conducted under RHB Bank Berhad (through its Singapore branch), and the disclaimers above similarly apply.

### Malaysia

Save as disclosed in the following link  $\underline{\sf RHB}\,\underline{\sf Research}\,\underline{\sf Conflict}\,\underline{\sf Disclosures}$ - Mar 2025 and to the best of our knowledge,  $\underline{\sf RHBIB}\,$  hereby declares that:

- 1. RHBIB does not have a financial interest in the securities or other capital market products of the subject company(ies) covered in this report.
- RHBIB is not a market maker in the securities or capital market products of the subject company(ies) covered in this report.
- 3. None of RHBIB's staff or associated person serve as a director or board member\* of the subject company(ies) covered in this report

\*For the avoidance of doubt, the confirmation is only limited to the staff of research department

- 4. RHBIB did not receive compensation for investment banking or corporate finance services from the subject company in the past 12 months.
- RHBIB did not receive compensation or benefit (including gift and special cost arrangement e.g. company/issuer-sponsored and paid trip) in relation to the production of this report.

### Indonesia

Save as disclosed in the following link <u>RHB Research Conflict Disclosures - Mar 2025</u> and to the best of our knowledge, PT RHB Sekuritas Indonesia hereby declares that:

- PT RHB Sekuritas Indonesia and its investment analysts, does not have any interest in the securities of the subject company(ies) covered in this report. For the avoidance of doubt, interest in securities include the following:
- a) Holding directly or indirectly, individually or jointly own/hold securities or entitled for dividends, interest or proceeds from the sale or exercise of the subject company's securities covered in this report\*;
- b) Being bound by an agreement to purchase securities or has the right to transfer the securities or has the right to pre subscribe the securities\*.
- c) Being bound or required to buy the remaining securities that are not subscribed/placed out pursuant to an Initial Public Offering\*.
- d) Managing or jointly with other parties managing such parties as referred to in (a), (b) or (c) above.
- 2. PT RHB Sekuritas Indonesia is not a market maker in the securities or capital market products of the subject company(ies) covered in this report.
- 3. None of PT RHB Sekuritas Indonesia's staff\*\* or associated person serve as a director or board member\* of the subject company(ies) covered in this report.
- PT RHB Sekuritas Indonesia did not receive compensation for investment banking or corporate finance services from the subject company in the past 12 months.
- 5. PT RHB Sekuritas Indonesia\*\* did not receive compensation or benefit (including gift and special cost arrangement e.g. company/issuer-sponsored and paid trip) in relation to the production of this report:

### Notes:

\*The overall disclosure is limited to information pertaining to PT RHB Sekuritas Indonesia only. \*\*The disclosure is limited to Research staff of PT RHB Sekuritas Indonesia only.

#### Singapore

Save as disclosed in the following link <u>RHB Research Conflict Disclosures - Mar 2025</u> and to the best of our knowledge, the Singapore Research department of RHB Bank Berhad (through its Singapore branch) hereby declares that:

- 1. RHB Bank Berhad, its subsidiaries and/or associated companies do not make a market in any issuer covered by the Singapore research analysts in this report.
- 2. RHB Bank Berhad, its subsidiaries and/or its associated companies and its analysts do not have a financial interest (including a shareholding of 1% or more) in the issuer covered by the Singapore research analysts in this report.
- 3. RHB Bank Berhad's Singapore research staff or connected persons do not serve on the board or trustee positions of the issuer covered by the Singapore research analysts in this report.
- 4. RHB Bank Berhad, its subsidiaries and/or its associated companies do not have and have not within the last 12 months had any corporate finance advisory relationship with the issuer covered by the Singapore research analysts in this report or any other relationship that may create a potential conflict of interest.
- 5. RHB Bank Berhad's Singapore research analysts, or person associated or connected to it do not have any interest in the acquisition or disposal of, the securities, specified securities based derivatives contracts or units in a collective investment scheme covered by the Singapore research analysts in this report.
- RHB Bank Berhad's Singapore research analysts do not receive any compensation or benefit in connection with the production of this research report or recommendation on the issuer covered by the Singapore research analysts.

## Analyst Certification

The analyst(s) who prepared this report, and their associates hereby, certify that: (1) they do not have any financial interest in the securities or other capital market products of the subject companies mentioned in this report, except for:

Analyst	Company
-	-

(2) no part of his or her compensation was, is or will be directly or indirectly related to the specific recommendations or views expressed in this report.



## **KUALA LUMPUR**

## RHB Investment Bank Bhd

Level 3A, Tower One, RHB Centre Jalan Tun Razak Kuala Lumpur 50400 Malaysia Tel :+603 2302 8100 Fax :+603 2302 8134

## SINGAPORE

RHB Bank Berhad (Singapore branch) 90 Cecil Street #04-00 RHB Bank Building Singapore 069531 Fax: +65 6509 0470

## JAKARTA

PT RHB Sekuritas Indonesia Revenue Tower, 11th Floor, District 8 - SCBD JI. Jendral Sudirman Kav 52-53 Jakarta 12190 Indonesia Tel : +6221 5093 9888 Fax : +6221 5093 9777

